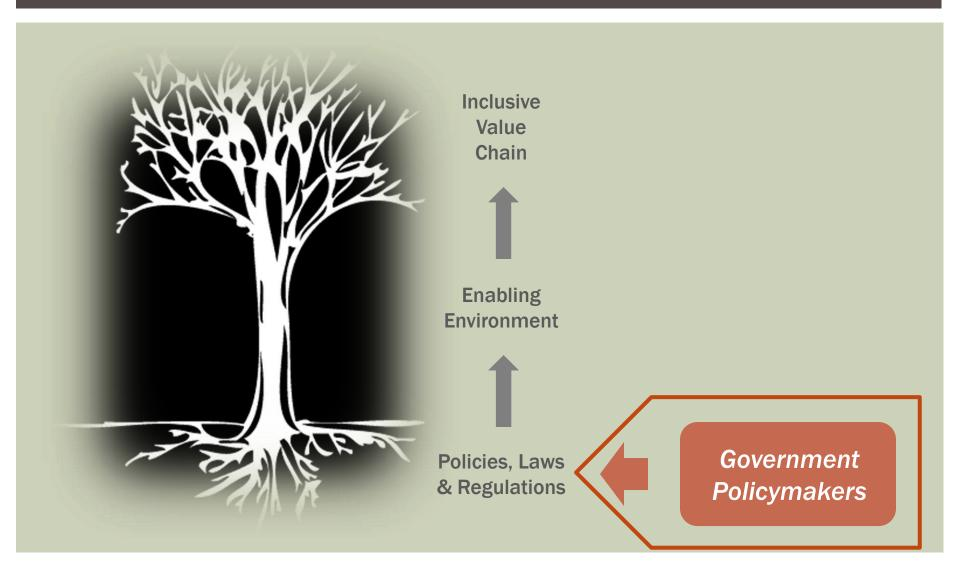
BUILDING ON LEARNINGS ENABLING THE BUSINESS OF AGRICULTURE

GROWTH OF FOOD DEMAND



ROLE OF GOVERNMENT POLICIES & REGULATIONS



THE VALUE OF BENCHMARKING



You [Socrates] have discovered the reasons why some farmers are so successful that husbandry yields them all they need in abundance, and others are so inefficient that they find farming unprofitable. I should like to hear the reasons in each case, in order that we may do what is good and avoid what is harmful.

Xenophon, 4th Century BC

EBA:

A TOOL FOR IMPROVED POLICYMAKING

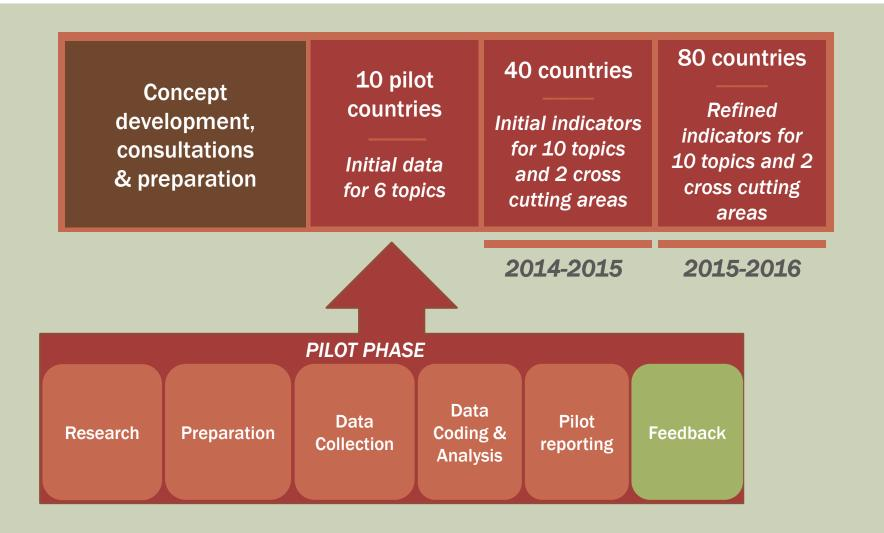
Enabling the Business of Agriculture aims to identify and monitor policies and regulations that can foster an enabling environment for the local and regional business of agriculture and encourage and inform policy changes that support inclusive participation in agricultural markets.

- Comparable and actionable indicators
- Identify good practices
- Motivate reforms

TIMELINE

Concept development, consultations & preparation	10 pilot countries 6 core topics	10 pilot + 30 new countries 6 core topics + 6 new topics (2 cross cutting areas)	40 countries + 40 new countries 12 topics (2 cross cutting areas)
	2013-2014	2014-2015	2015-2016

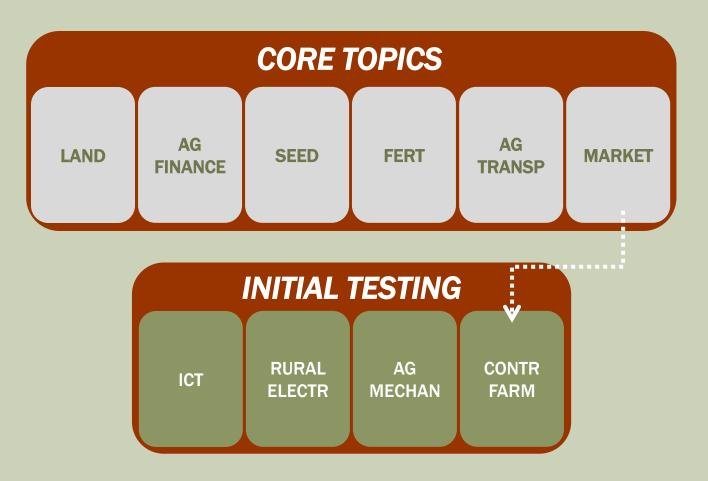
TIMELINE



THEMATIC COVERAGE



THEMATIC COVERAGE



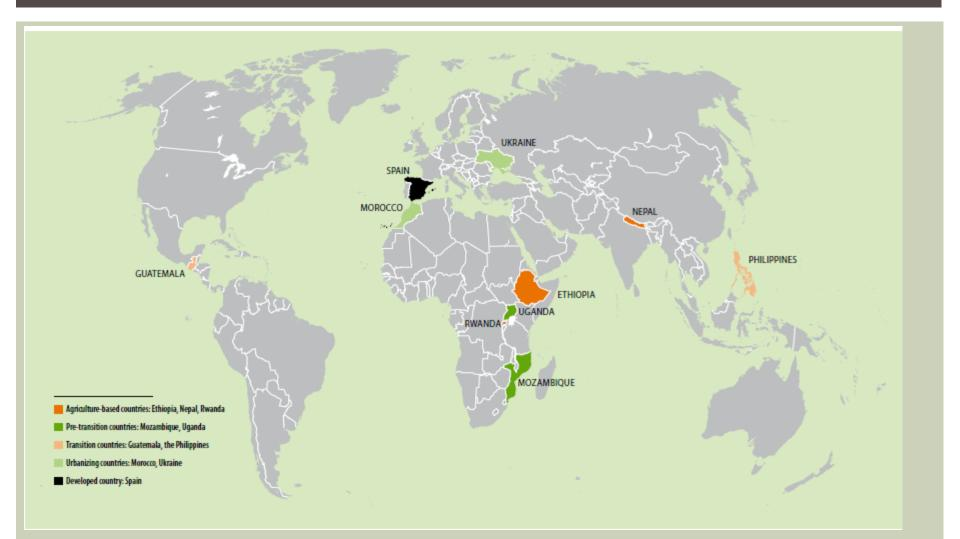
TECHNICAL NOTE

Literature Experts Advisors

INDICATOR AREAS/ DATA POINTS

QUESTIONNAIRES

COUNTRY SELECTION



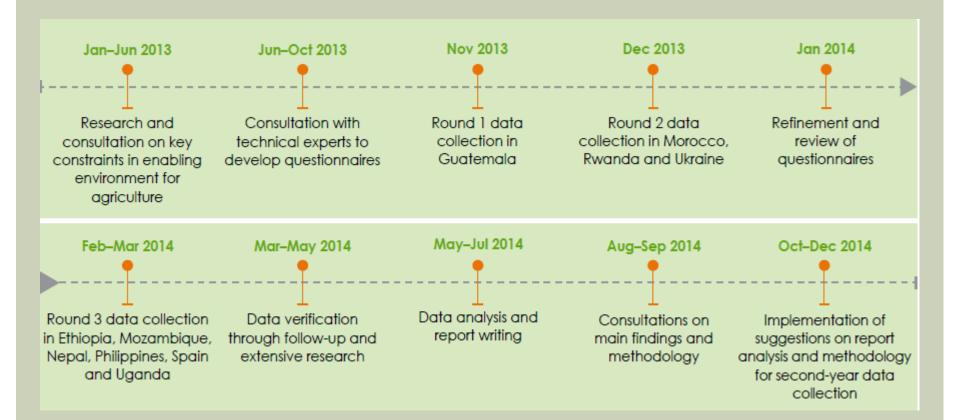
- Government institutions Companies
- Associations
- Academia
- Research institutions
- NGCs/fa. er organizations

CONTRIBUTORS

COUNTRY VISITS

November 2013	Guatemala
December 2013	Morocco, Ukraine, Rwanda
February 2014	Ethiopia, Philippines, Mozambique
March 2014	Nepal, Uganda, Spain

DESIGN TO ANALYSIS



DATA COLLECTION CHALLENGES


- Unavailability of data (laws, regulations, metrics)
- Statistical unreliability or weakness of data
- Incomparability of data (varying collection methodology)
- **Reluctance** to provide certain information
- Limited contributor base to verify data (time & motion)
- Specific case study assumptions need to be refined for time and motion indicators
- Extensive follow up to obtain data

VOLUME OF DATA POINTS



The important vs. the most important

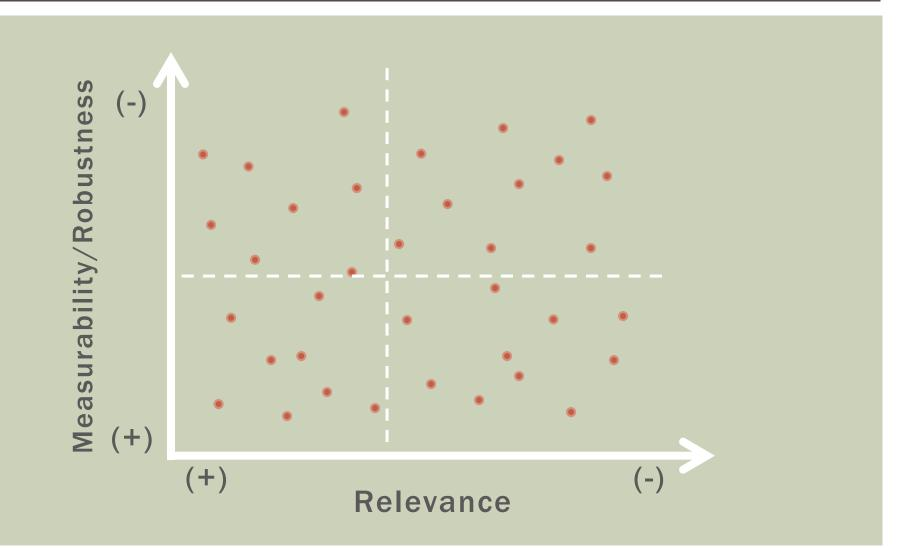
ROBUST AND COMPARABLE MEASUREMENTS



DATA COLLECTION WISDOM



- Interaction/relationship with contributor
- Length of questionnaire
- Prepopulating surveys



LEARNINGS : AG TRANSPORT (TRUCKING SERVICES)

W	
Starting trucking company	
Licensing requirements/procedures	
-Market structure	×
Pricing regulation & freight allocation	
Transport prices and costs	×
Axle-load regulation and inspections	
Road blocks, tolls and fees	
International agreements	
Foreign trucking competition	
Accessing appropriate vehicles	
Road quality, access and density	
-Rural roads financing	
Agricultural storage	

LEARNINGS : AG TRANSPORT (TRUCKING SERVICES)

Licensing of truck operations

Pricing regulation/ freight allocation

Axle load regulations

Foreign trucking competition

Monitoring of road access, density and quality

FOCUS OF DATA AREAS

LAND

- First-time registration processes
- Process safeguards
- Legal structure of the land registry

FINANCE

- Branchless banking
- Non-traditional collateral
- Warehouse receipts
- Prudential regulation

FERTILIZERS

- Registering fertilizers
- Importing fertilizers
- Quality control
- Fertilizer use and soil health

SEEDS

- Evaluation and registration of new varieties
- Seed quality control requirements
- International and regional seed trade

FOCUS OF DATA AREAS

TRANSPORT

- Licensing
- Pricing
- Cross-border trucking competition
- Axle-load
- Monitoring road access and quality


MARKETS

- Government plan and cooperative action
- Cross-border exports
- Phytosanitary regulation

CONTRACT FARMING

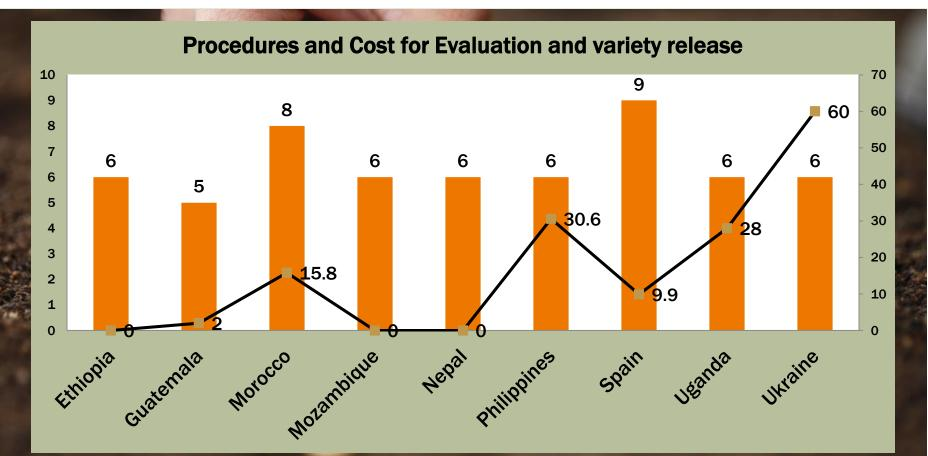
- Legal framework
- Contract specifications
- Procedural requirements
- Dispute resolution mechanisms

DATA : SEED



Toward a regulatory framework for a thriving seed sector

DATA: SEED



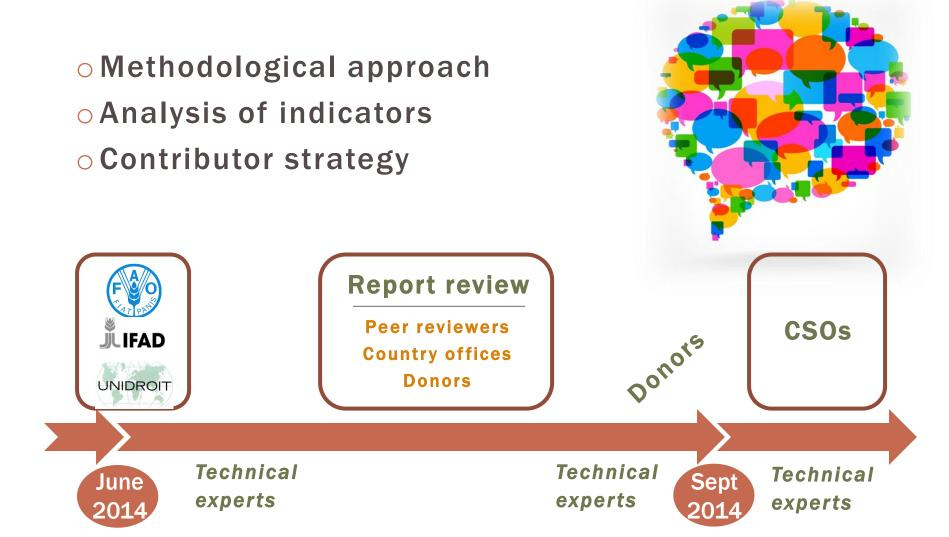
A critical regulatory focus — <u>efficient and timely release</u> of new varieties

DATA: SEED

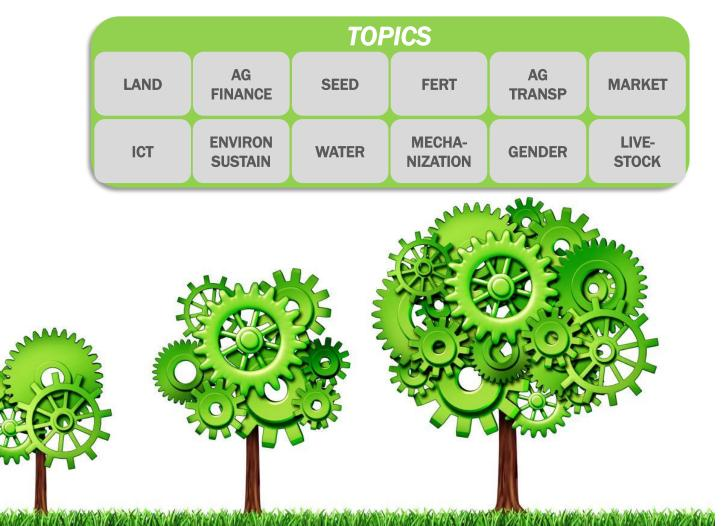


Opportunities in regional and international cooperation

CONSULTATIVE/FEEDBACK PROCESS



$\boldsymbol{S}_{\text{CALE}} \boldsymbol{U}_{\text{P}}$



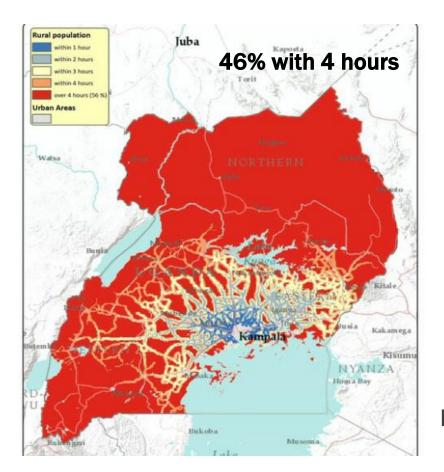
Build & Refine Indicators

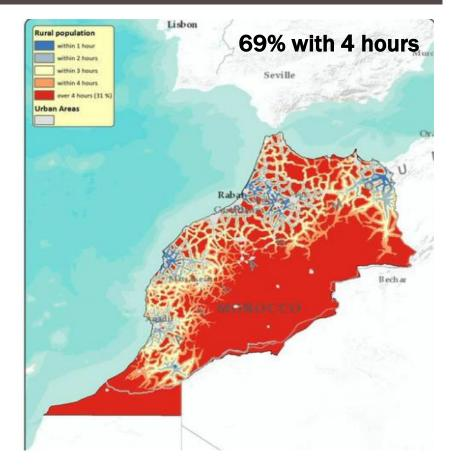
Challenge of choosing indicators that are:



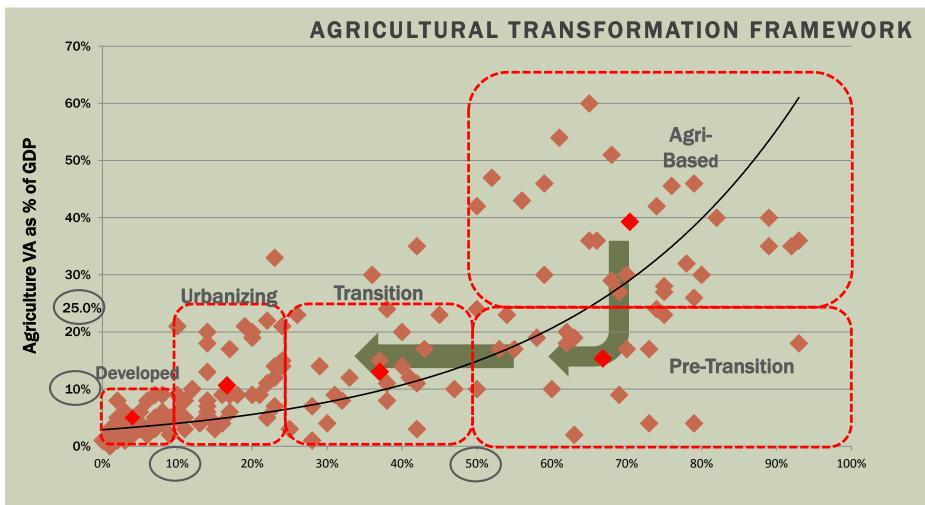
- most relevant in determining "enability" of environment
- measurable and statistically robust
- fully comparable
- relevant to market linkages/constraints/opportunities for smaller farmers

Additional Dimensions



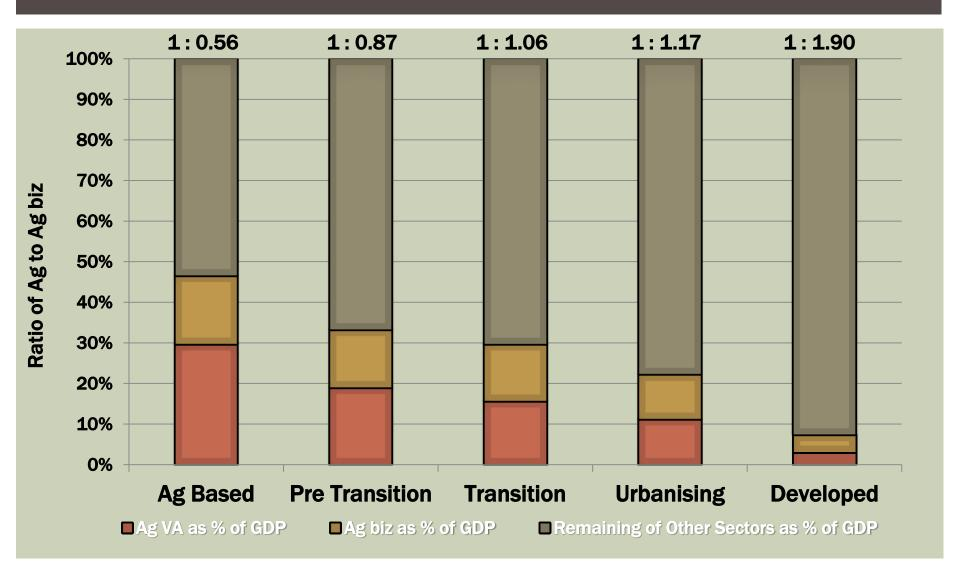


PERFORMANCE/OUTCOME METRICS



Economically Active in Ag as % of Total Economically Active Population

AGRICULTURAL VA AND AGRIBUSINESS VA (AS % OF GDP, AND THEIR RATIO TO ONE ANOTHER)



BUILDING ON LEARNINGS BENCHMARKING THE BUSINESS OF AGRICULTURE

Thank you